

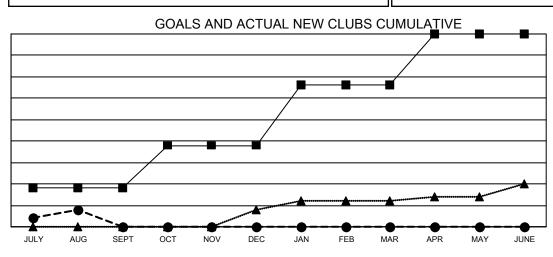
GAT MONTHLY MEMBERSHIP PROGRESS REPORT

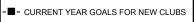
Multiple District 4

LOCATION: CALIFORNIA

Results as of: 8/31/2020

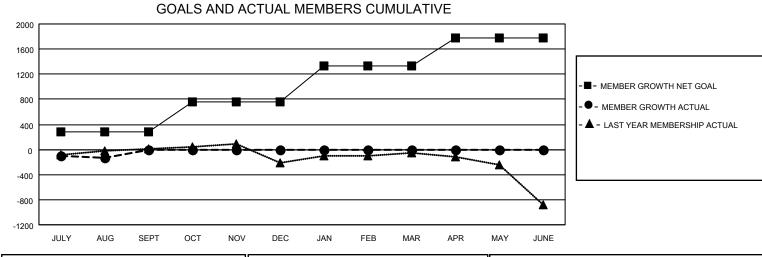
Clubs				Members					
RESULTS FOR 2020-2021				RESULTS FOR 2020-2021					
QUARTER	NEW CLUB GOAL	NEW CLUBS	DROPPED CLUBS	QUARTER	IBER GROWTH NET GOAL	MEMBER GROWTH ACTUAL	DROPPED MEMBERS ACTUAL (including transfers)		
JULY/AUG/SEPT	9	4	5	JULY/AUG/SEPT	282	517	582		
OCT/NOV/DEC	10	0	0	OCT/NOV/DEC	483	0	0		
JAN/FEB/MAR	14	0	0	JAN/FEB/MAR	563	0	0		
APR/MAY/JUNE	12	0	0	APR/MAY/JUNE	450	0	0		





- CURRENT YEAR ACTUAL NEW CLUBS

- LAST YEAR ACTUAL NEW CLUBS



DROPPED CLUBS: 5		128 CLUBS OF 711 ADDED 1 OR MORE	GENDER DISTRIBUTION		
		NEW MEMBERS	MALE 11,406 (62.40%		
			FEMALE	6,874 (37.60%)	
DROPPED MEMBERS					
DECEASED	58	CLICK HERE FOR CUMULATIVE			3,440
CLUB CANCELLED	9	MEMBERSHIP DATA			
OTHER	515				1,800
TOTAL	582		DOES		
		-			

© Copyright 2020, Lions Clubs International, All Rights Reserved.